# Multiplication and Division in the Real World

Book A

This workbook belongs to

math & movement

# Book design, layout and illustrations by

Ka

Katie Alley

\*GREY\*
HINKLE

**Grey Hinkle** 

Ci.

Ronnie Roberts

Noah Scheer

#### **Cover design by Korie Fox**

© 2022 Suzy Koontz. All rights reserved.

No part of this book may be reproduced or transmitted in any form or by any means, electronic or mechanical, including photocopying, recording, or by any information storage and retrieval system, without written permission from the author, except for the inclusion of brief quotations in a review.

Multiplication and Division in the Real World

Book A

Printed in the United States of America First Edition 2022 ISBN 978-1-7373728-8-2

For more information about this book and other math materials, visit mathandmovement.com

#### Introduction

Welcome to *Multiplication and Division in the Real World*! This book connects the concepts of multiplication and division to everyday problems that students encounter in their daily lives. It also explains how to solve multiplication and division problems using a variety of strategies.

This book includes practice for the multiples of 2, 3, 4, 5, and 6. For each multiple, students are introduced to skip counting, repeated addition, repeated subtraction, traditional multiplication questions, multiplication by a factor of 10, fact families, traditional division questions, mixed multiplication and division questions, real-world multiplication questions, and real-world division questions.

When we introduce mixed multiplication and division (real-world) questions, we do so in two parts. In the first set of questions, we ask the student to identify which operation (multiplication or division) needs to be employed to solve the problem and then to circle either multiply or divide. In the second set of questions, we ask the student to identify the operation and then solve the problem.

This book is organized in this manner because when students are first introduced to multiplication and division real-world problems, they tend to be confused about which operation to use.

At the conclusion of the book, there are 40 additional mixed multiplication and division real-world problems that offer a mix of all the multiples.

We hope you enjoy this book!

Sugg Koonts


Suzy Koontz

Math & Movement Founder and CEO



Multiplication Table	1
Fun with Arrays	2
Fun with Area	5
Doubling Numbers	13
Welcome to 2s	17
Skip Counting Fun for 2s	18
Fun with Multiplication by 2s - Repeated Addition	19
Fun with Division by 2s - Repeated Subtration	20
Using Math and Movement Mats to Solve Multiplication Problems - 2s	21
Multiplication by 2s	22
Multiplying 2 by Multiples of 10 and 100	37
Using Math and Movement to Solve Division Problems by 2s	38
Fun with Division - 2s	39
Fact Families - 2s	43
What Number Makes these Equations True? - 2s	45
Mixed Multiplication and Division by 2s	46
Real World Multiplication Problems by 2s	48
Real World Division Problems by 2s	52
Multiplication and Division Operations - 2s	56
Real World Multiplication and Division Problems - 2s	62

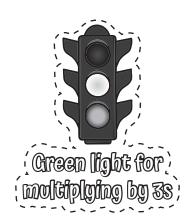








Welcome to 3s	67
Skip Counting Fun for 3s	68
Fun with Multiplication by 3s - Repeated Addition	70
Fun with Division by 3s - Repeated Subtraction	71
Using Math and Movement Mats to Solve Multiplication Problems - 3s	72
Multiplication by 3s	73
Multiplying 3 by Multiples of 10 and 100	87
Using Math and Movement to Solve Division Problems - 3s	88
Fun with Division - 3s	89
Fact Families - 3s	93
What Number Makes these Equations True? - 3s	95
Mixed Multiplication and Division by 3s	96
Real World Multiplication Problems by 3s	98
Real World Division Problems by 3s	102
Multiplication and Division Operations - 3s	106
Real World Multiplication and	
Division Problems by 3s	112









Welcome to 4s	117
Skip Counting Fun for 4s	118
Fun with Multiplication by 4s -Repeated Addition	120
Fun with Division by 4s - Repeated Subtration	121
Using Math and Movement Mats to Solve Multiplication Problems - 4s	122
Multiplication by 4s	123
Multiplying 4 by Multiples of 10 and 100	137
Using Math and Movement to Solve Division Problems - 4s	138
Fun with Division - 4s	139
Fact Families - 4s	143
What Number Makes these Equations True? - 4s	145
Mixed Multiplication and Division by 4s	146
Real World Multiplication Problems by 4s	148
Real World Division Problems by 4s	152
Multiplication and Division Operations - 4s	156
Real World Multiplication and	
Division Problems by 4s	162









Welcome to 5s	167
Skip Counting Fun for 5s	168
Fun with Multiplication by 5s - Repeated Addition	170
Fun with Division by 5s - Repeated Subtraction	171
Using Math and Movement Mats to Solve Multiplication Problems - 5s	172
Multiplication by 5s	173
Multiplying 5 by Multiples of 10 and 100	187
Using Math and Movement to Solve Division Problems - 5s	188
Fun with Division - 5s	189
Fact Families - 5s	193
What Number Makes these Equations True? - 5s	195
Mixed Multiplication and Division by 5s	196
Real World Multiplication Problems by 5s	198
Real World Division Problems by 5s	202
Multiplication and Division Operations - 5s	206
Real World Multiplication and Division Problems by 5s	212









Welcome to 6s	217
Skip Counting Fun for 6s	218
Fun with Multiplication by 6s - Repeated Addition	220
Fun with Division by 6s - Repeated Subtraction	221
Using Math and Movement Mats to Solve Multiplication Problems - 6s	222
Multiplication by 6s	223
Multiplying 6 by Multiples of 10 and 100	237
Using Math and Movement to Solve Division Problems - 6s	238
Fun with Division - 6s	239
Fact Families - 6s	243
What Number Makes these Equations True? - 6s	245
Mixed Multiplication and Division by 6s	246
Real World Multiplication Problems by 6s	248
Real World Division Problems by 6s	252
Multiplication and Division Operations - 6s	256
Real World Multiplication and Division	
Problems by 6s	262









Two-Step Real World Multiplication and	
Division Problems	266
Pre-tests	286
Post-tests	291
Compare Your Scores	297
Real World Problems Answer Key	299
Appendix A: Using Math & Movement Mats to Solve Multiplication Problems by 11 and 12	302
Certificate of Completion	









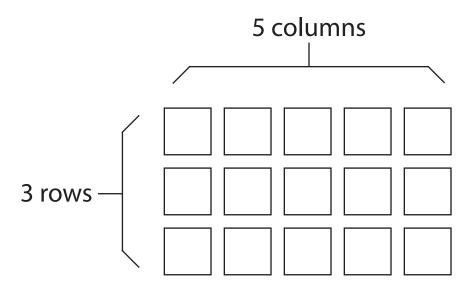
# Multiplication lable

	0	1	2	3	4	5	6	7	8	9	10	11	12
1	0	1	2	3	4	5	6	7	8	9	10	11	12
2	0	2	4	6	8	10	12	14	16	18	20	22	24
3	0	3	6	9	12	15	18	21	24	27	30	33	36
4	0	4	8	12	16	20	24	28	32	36	40	44	48
5	0	5	10	15	20	25	30	35	40	45	50	55	60
6	0	6	12	18	24	30	36	42	48	54	60	66	72
7	0	7	14	21	28	35	42	49	56	63	70	77	84
8	0	8	16	24	32	40	48	56	64	72	80	88	96
9	0	9	18	27	36	45	54	63	72	81	90	99	108
10	0	10	20	30	40	50	60	70	80	90	100	110	120
11	0	11	22	33	44	55	66	77	88	99	110	121	132
12	0	12	24	36	48	60	72	84	96	108	120	132	144

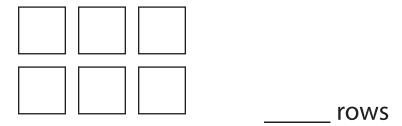
## **Fun with Arrays**

An array has rows and columns. It can be used to represent multiplication and division. Rows represent the number of groups. Columns represent the number in each group.


Here is an array. This array has 3 rows and 5 columns.



In the array below, how many rows are there?



How many columns does the array below have?



\_\_\_\_ columns


math&movement

## **Multiplication Word Problems with Arrays**

Here are two examples of how arrays can be used to model and solve multiplication word problems.

1. Sam has 3 fish tanks. There are 5 fish in each tank. How many fish does he have total?

Look at the array below. In this problem, the **fish tank** is the **group**. The array has 3 rows because there are 3 fish tanks. There are 5 columns because each fish tank has 5 fish.

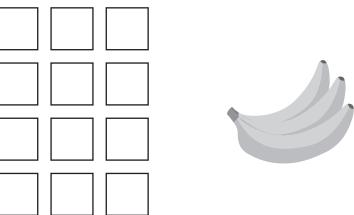


This array is a model for  $3 \times 5 = 15$ . Sam has 15 fish in all.

2. Jack has 4 bunches of bananas. Each bunch has 3 bananas. How many bananas does Jack have in total?

Look at the array below. In this problem, the **bunch of bananas** is the **group**. The array has 4 rows because there are 4 bunches. The array has 3 columns because there are 3 bananas

in each group.



This array is a model for  $4 \times 3 = 12$ . Jack has 12 bananas in total.


### **Division Word Problems with Arrays**

Here are two examples of how arrays can be used to model and solve division word problems.

1. Toby has 12 apples. He puts the apples into 3 boxes. How many apples will be in each box?

Look at the array below. In this problem, the **box** is the **group**. The array has 3 rows because there are 3 boxes.

To draw a picture of the array, first draw 3 rows of boxes. Then, keep drawing 3 rows of apples at a time until you have




This array is a model for  $12 \div 3 = 4$ . There will be 4 apples in each box.

2. Ava has 20 oranges. She puts the oranges into 4 baskets. How many oranges will be in each basket?

Look at the array below. In this problem, the **basket** is the **group**. The array has 4 rows because there are 4 baskets.

To draw a picture of the array, first draw 4 rows of baskets. Then, keep drawing 4 rows of oranges at a time until you have



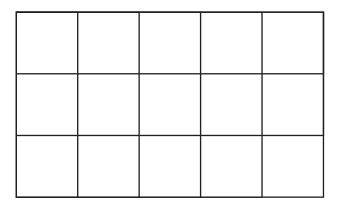
This array is a model for  $20 \div 4 = 5$ . There will be 5 oranges in each basket.

#### **Fun with Area**

When you know multiplication, area problems are easy to solve! The area of a shape is the size of the space inside the shape. To find the area, count the square units inside of the shape.


Try these problems!

What is the area of the shape below? Count the squares to find the answer.



Area = \_\_\_\_\_ square units

What is the area of the next shape below? Count the squares to find the answer.

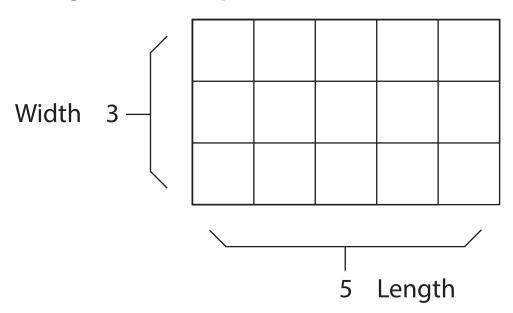


Area = \_\_\_\_\_ square units

## **Using Multiplication to Find Area**

Let's try using multiplication to find the area of a shape instead of counting. Study the equation for area below.

The length of the shape below is 5 units. The width is 3 units.



Area = Length x Width

Area = 5 units  $\times$  3 units = 15 square units

**Important note:** You will get the same answer if you multiply width x length. The **commutative property of multiplication** tells us that length x width = width x length.

Area = Length x Width Area = Width x Length Look at the shape below. Follow the steps to solve for area.



**Step 1:** What is the length? \_\_\_\_ units

**Step 2:** What is the width? \_\_\_\_ units

**Step 3:** What is the area of this shape?

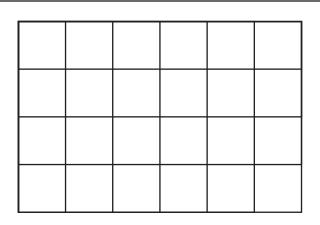
\_\_\_\_\_ x \_\_\_\_ = \_\_\_\_

Area = \_\_\_\_\_ square units


## **More Practice Using Multiplication to Find Area**

**Directions:** Find the area of each shape using multiplication.

1.



2.



What is the length? \_\_\_\_ units

What is the width? \_\_\_\_ units

What is the length? \_\_\_\_ units

What is the width? \_\_\_\_ units

What is the area?

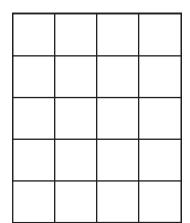
V	<del></del>
<b>^</b>	_

\_\_\_\_\_ x \_\_\_\_ = \_\_\_\_

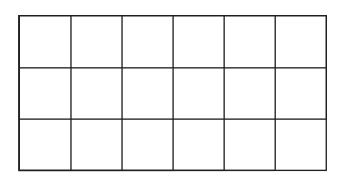
What is the area?

Area = \_\_\_\_ square units

3.



Area =  $\underline{\phantom{a}}$  square units



What is the length? \_\_\_\_ units

What is the width? \_\_\_\_ units

What is the area?

Area = \_\_\_\_\_ square units

What is the length? \_\_\_\_ units

What is the width? units

What is the area?

\_\_\_\_\_ x \_\_\_\_ = \_\_\_\_

Area = \_\_\_\_\_ square units

## **Finding the Area of Shapes with Different Units**

Some shapes will use different units of measurement. You can still find the area by multiplying length x width.



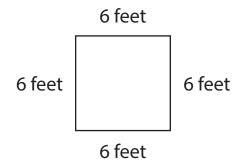
The unit of measurement for this shape is **inches**.

What is the length of this shape? 9 inches (unit)

What is the width of this shape? \_\_\_\_\_ (unit)

What is the area of this shape? <u>45</u> square <u>inches</u> (unit)

Try these problems! Look at the shape below.



What are the units? \_\_\_\_\_

What is the length? \_\_\_\_ (unit)

What is the width? \_\_\_\_ (unit)


What is the area? \_\_\_\_\_ square \_\_\_\_ (unit)

## **More Practice Finding the Area of Different Shapes**

1.			
	5 cm		What are the units?
	5 (111		\\/\baticaticaticaticaticaticatica
5 cm		cm	What is the length? (unit)
J Cili			What is the width?
	5 cm		(unit)
CY	n = centimeters		What is the area? square
Ci	ii – Centimeters	•	(unit)
2.			
	3 ft		What are the units?
	310		
3 ft	3	ft	What is the length? (unit)
310			What is the width?
	3 ft		(unit)
			What is the area? square
	ft = feet		(unit)
3.			
			What are the units?
	7 in		
			What is the length?
4 in			4 in (unit)
			What is the width?
, i	7 in		d (unit)
	in = inche	\ ⊇s	What is the area? square
			(unit)

#### **Real World Area Problems**

Example: Jamal has a rectangular poster in his room, as shown below. What is the area, in square feet, of Jamal's poster?



What are the units? <u>feet</u>

What is the length? 7 feet (unit)

What is the width? 4 feet (unit)

What is the area?

<u>28</u> square <u>feet</u> (unit)

1. Zaakira has a rectangular poster in her room, as shown below. What is the area, in square inches, of Zaakira's poster?



What are the units? \_\_\_\_\_\_

What is the length? \_\_\_\_\_ (unit)

What is the width? \_\_\_\_\_ (unit)

What is the area? \_\_\_\_\_ square \_\_\_\_ (unit)

#### **Real World Area Problems**

2. Vincent has a rectangular poster in his room, as shown below. What is the area, in square inches, of Vincent's poster?

10 in	
	6 in

in = inches

What are the units? \_\_\_\_\_

What is the length? \_\_\_\_\_ (unit)

What is the width? \_\_\_\_ (unit)

What is the area?

square _	
•	(unit)

3. Issac is helping his father build a garden. They draw a picture of the garden, as shown below. What is the area, in square feet, of Isaac's garden?

ft = feet

What are the units? \_\_\_\_\_

\_\_\_\_\_ (unit)

What is the length?

What is the width?

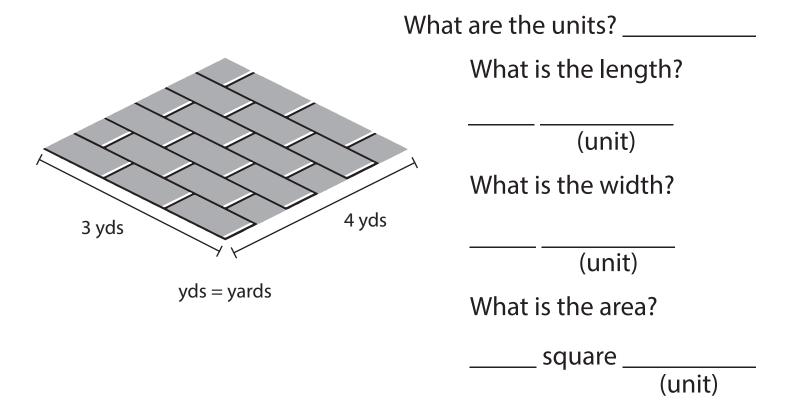
\_\_\_\_\_ (unit)

What is the area?

\_\_\_\_\_ square \_\_\_\_(unit)

#### **Real World Area Problems**

4. Trinity and her mom plan to retile their kitchen floor. They draw a picture of their kitchen floor, as shown below. What is the area, in square yards, of Trinity's kitchen floor?



Have you ever wished your students would slow down and really think through their word problems? Do your students struggle to determine whether to use multiplication or division in a word problem? Do your students need to enhance their multiplication and division fluency?

Multiplication and Division in the Real World connects multiplication and division concepts to relatable word problems that students could encounter daily.

Book A includes multiplication and division fluency practice for multiples two through six and 220 practical, relevant, and relatable word problems. Students will develop multiplication and division strategies like skip counting, repeated addition, and fact families. This approach strengthens students' math fact fluency and enhances their problem-solving ability.

Incorporate this book into your math lessons and see students' math confidence soar! Increased math confidence helps students process each word problem in its entirety - students will slow down and focus on choosing the correct strategy to solve the problem.

Use *Multiplication and Division in the Real World* in classrooms, homework support, intervention, afterschool programs, Saturday academies, or Summer Learning programs.



Suzy Koontz is an educational consultant, an actuary, a former math teacher, and author. She is a frequent speaker on the benefits of combining math practice with movement. Suzy's mission is for all students to be on grade level in math and reading. As a national presenter for schools, conferences and PTA/O, Suzy shares how movement-based learning can assist in accomplishing this goal. She lives in Ithaca, New York, with her husband and four daughters.

Learn more about Math & Movement at www.mathandmovement.com

\$19.95 ISBN 978-1-7373728-8-2 51995>

Multiplication and Division in the Real World: Book A USA \$19.95